MODULAR 3-WAY VALVE

2,8

3,7 1,5



R-301

Tipparo

Inimatic

3-Way Valve

Features:

- Indicator shows valve in shaded position
- Multiple porting speeds piping
- Micro gap construction snap action and no blow by
- Balanced design allows speed control at exhausts



Flow: 9 scfm @ 100 psig; 255 l/min @

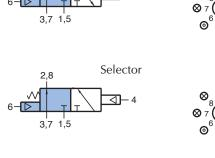
6.9 bars

Pilot Pressure Minimum: 40 psig; 2.8 bars

Temperature: 32 to 180°F

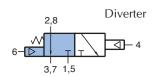
Working Pressure: Vacuum to 150 psig;

10.3 bars



Normally-Closed

Normally-Open







R-301 is a 3-way, spring return, fully ported, piloted valve. It can be used Normally-Open, Normally-Closed, as a diverter or as a selector. It can also be used as a 2-way valve by plugging the exhaust ports.

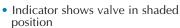
R-302

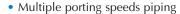
(lipparo

Annimatic

3-Way Valve







- Micro gap construction snap action and no blow by
- Balanced design allows speed control at exhausts



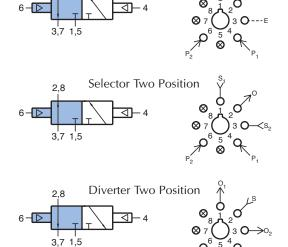
Flow: 9 scfm @ 100 psig; 255 l/min @ 6.9 bars

Pilot Pressure Minimum: 20 psig; 1.4 bars

Temperature: 32 to 180°F

Working Pressure: 0 to 150 psig; 0 to

10.3 bars



3-Way Two Position



R-302 is a 2-position, 3-way, double-piloted, fully-ported valve. It can be used Normally-Open, Normally-Closed, as a 2-position diverter, as a 2-position selector, or as a 2-way valve by plugging the exhaust ports.

